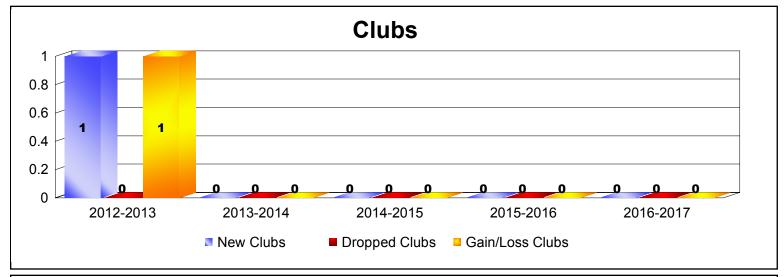
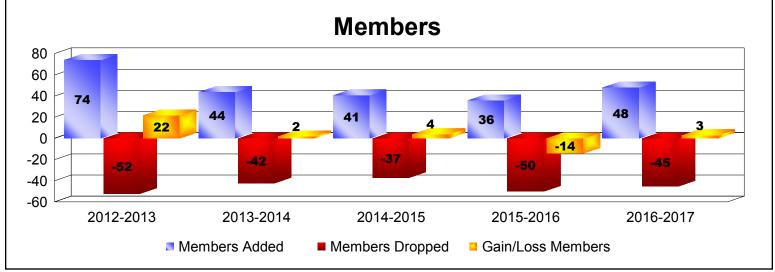
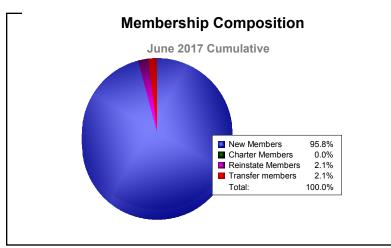
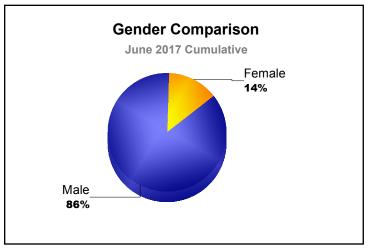
District 113 As of June 2017 Cumulative

Year	New Clubs	Dropped Clubs	Gain/ Loss Clubs	New Members	Charter Members	Reinstate Members	Transfer Members	Total Member Added	Total Members Dropped	Gain/ Loss Members
2012-2013	1	0	1	51	21	0	2	74	-52	22
2013-2014	0	0	0	42	0	0	2	44	-42	2
2014-2015	0	0	0	36	1	1	3	41	-37	4
2015-2016	0	0	0	35	1	0	0	36	-50	-14
2016-2017	0	0	0	46	0	1	1	48	-45	3
Average	0	0	0	42	5	0	2	49	-45	3









MBR0065 Page 1 of 1 7/21/2017 12:52:12PM